Diagnosis report of



2015 VOLKSWAGEN GOLF 7 Business Edition

Car Details

Color: Black	CO ₂ NEDC Emission: 104 g/km
Fuel Type: Diesel	CO ₂ WLTP Emission: 0
Body Type: Wagon	Low CO ₂ Emissions: Yes
Number Of Doors: 4	Engine size: 1.6 l
Number Of Seats: 5	Cylinders: 4
Mileage: 211 781 km	Power: 81 kw, 110 Hp
VIN Code: WVWZZZAUZGP557064	Fuel Consumption: 4 I/100km
Gearbox: Manual	Tire size: 225/45 17
Drive type: FWD	Longo Stock ID: N751521
Next technical inspection date: 26.01.2025	

Car photos

<page-header> Longo Certified



Diagnosis report of



2015 VOLKSWAGEN GOLF 7 Business Edition

Diagnosis details

Date of completion: 15.01.2025

Mileage on completion date: 211 781 km

Checked by Longo Shared Service certified diagnostics: Ainis G., Mindaugas G., Eimantas A.

This car has been thoroughly checked according to **Longo 150-point checklist** which covers Body exterior, Interior, and Mechanical condition. We can confirm that it has never been involved in major accidents and has had regular maintenance, as well as mandatory roadworthiness tests in the country of export.

Please note that certain general wear and tear issues are considered acceptable and may not be repaired.

Summary of diagnosed issues

During the comprehensive diagnosis conducted by Longo, 20 issues were identified in the vehicle. 13 of these issues were rectified. 7 of the diagnosed issues are deemed to be fair wear and tear.

INTERIOR	EXTERIOR	MECHANICAL
2 issues rectified	3 fair wear and tear	11 issues rectified
3 fair wear and tear		1 fair wear and tear

Diagnosis process







Diagnosed issues repaired



Interior

1. FRONT: Windows wiper rubber and handle (front & rear) - condition

Change rear wiper (mechanical)



2. FRONT: Trims - condition

Change element in front panel



Mechanical

1. OTHER:

Regeneration

2. OTHER:

Engine oil & filter change

3. OTHER:

4. OTHER:





5. OTHER:

Remove secret wheel bolts

6. OTHER:

OBD reading

7. ENGINE:

Camshaft/valve cover & gasket





8. ENGINE:

Camshaft drive belt




9. ENGINE:

Engine bottom cover screws

10. BRAKES:

Front brake disc (both)



11. BRAKES:

Rear brake disc (both)




Fair wear and tear



Interior


1. INSIDE: Armrest - operation and condition



2. FRONT: Windows wiper rubber and handle (front & rear) - condition



3. DOORS: Trims - condition





Exterior


1. REAR: Rear bumper - condition and alignment







2. FRONT: Windscreen integrity - free from any damage that would exclude the vehicle from MOT test





3. SIDE: Left and right side - visual damage / scratches





Mechanical

1. OTHER: Charge the battery

Longo 150-point checklist



Every vehicle is carefully examined according to Longo's comprehensive 150-point checklist, ensuring a thorough assessment of the car's interior, exterior, and mechanical condition. Depending on the factors such as condition, mileage, and specifications, additional checks may be included or certain points from the list may be omitted.

2 Record the foot type 5.2 Check Addition level and add if necessary (only for disealeran) 50.2 Check Addition level and add if necessary (only for disealeran) 50.2 Check Addition level and add if necessary (only for disealeran) 50.2 Check Addition level and add if necessary (only for disealeran) 104. Check 5. Record the registration number 5. Check passenger clair airving setting and reset to default 105. Check 6. Record the milliogen 5. Exercity wheel condition 107. Add 6. Record the distration is a contraction of first registration 5. Secoring wheel condition 108. Check 1. Record the distrationing and the service 50. Chem memorphisms 100. Che 1. Record the distrationing and for the next service due 50. Window wisers sitted for the center of the center of the next service due 50. Window wisers sitted for the center of the center of the next service due 50. Window wisers sitted for the center of the center of the next service due in the center of the cente	eview replacement mileage of belt / chain and optically check quality
Shecord the relationson type 5. Check Absolute level and and in Recessity profit design carry will addition to the Control of	neck timing belt or chain for integrity
4. Record the registration number 5. Record the Win number 6. Record the milege 6. Record the war the car was amoutactured 6. Record the war the car was manufactured 6. Record the destination of the state service 6. Record the destination of the least service 6. Record the destination of the destinatio	neck timing belt or chain for any audible signs of problems (start & 0
5. Record the VMN number 5. Check passenger of that is integrated reset to default 5. Record the mileage 5. Dashboard condition operation of buttons 5. Record the mileage 5. Record the feater first registration 5. Record the date of first registration 6. Record the date of first registration 6. Record the date of first registration 6. Record the date of first registration of the mest service due 6. Window wipers if rend & read - functioning 6. Decord the date of first registration and manufacture recall and safety 6. Check passenger in the date of first registration and manufacture recall and safety 6. Check passenger in the date of first registration and manufacture recall and safety 6. Check passenger in the call was a service due 6. Check passenger in the call was a service due 6. Check passenger in the call date of the passenger in the passenger in the call date of the passenger in the call date of the passenger in the passenger in the call date of the passenger in the pas	neck for any signs of leakage of any liquids
A Record the entargenery of the milasege of the care was manufactured 57. Recerting wheel - condition of controls/buttons 107. Abe Record the date of first registration 59. Seeming wheel - condition of controls/buttons 109. Che Record the date of first registration 69. Record the date of the date of first registration 69. Record the date of the date of first registration 69. Record the date of the date of first registration 69. Record the date of the date of first registration 69. Record the date of the date of first registration 69. Record the date of first record 69. Record the date of first registration 69.	neck level of coolant or anti-freeze in the tank
7. Record the date of first registration 57. Steering wheel - condition 50. Che Steering wheel - condition 60. Window where steering the steering wheel - condition 60. Window wheel system - functioning 61. Che Che Che Steering wheel - condition 61. Window wash system - functioning 61. Che Che Steering wheel - condition 61. Window wash system - functioning 61. Che Steering wheel - condition 61. Che Che Steering wheel - condition 61. Che Che Steering wheel - condition 62. Rear View mirror - ceperation and integrity of attachment 112. Che 62. Rear View mirror - ceperation and integrity of attachment 113. Che 113	ld coolant if necessary
8. Record the date of first registration 9. Record the date in discheribleage of the last service 9. Record the date/mileage of the not service due 110. Chec fact in date/mileage of the not service due 110. Chec fact in date/mileage of the not service due 110. Chec fact in date/mileage of the not service due 110. Chec fact in date/mileage of the not service due 110. Chec fact in date in the date/mileage of the not service due 110. Chec fact in an internance history and manufacturer recall and select panagars 12. Front lights (city regular and fail headlight, fog, indicator) - functioning 6 condition 13. Front light height adjustment system - functioning 6 condition 13. Front light height adjustment system - functioning 6 condition 13. Front light height adjustment system - functioning 6 condition 14. Lights on ar sides - functioning 6 condition 15. Rear lights (city regular and fail headlight, fog, indicator) - functioning 6 condition 16. Namberplate lighting system - functioning 6 condition 16. Namberplate lighting system - functioning 6 condition 17. Rear reflectors - condition 18. Windscreen integrity - face from any damage that would exclude the exhibit from MOT test 18. Windscreen windows wiper rubbers and handles - condition 19. Vindscreen windows wiper rubbers and handles - condition 19. Vindscreen windows wiper rubbers and handles - condition 19. Perking assistance systems - functioning 19. Chec of visual damage 19. Front bumper - condition and alignment 19. Windscreen windows wiper rubbers and handles - condition 19. Perking assistance systems - functioning 19. Chec of visual damage 19. Front bumper - condition 19. Chec of visual damage 19. Front bumper - condition 19. Chec of visual damage 19. Front bumper - condition 19. Chec of visual damage 19. Front bumper - condition 19. Chec of visual damage	neck if coolant tank is filled with anti-freeze
9. Record the date/mileage of the last service 10. Record the date/mileage of the last service due 10. Record the date/mileage of the last service due 10. Record the date/mileage of the next service due 11. Check car's ministerance history and nanufacturer recall and safety campaigns 11. Check car's ministerance history and nanufacturer recall and safety campaigns 11. Check car's ministerance history and nanufacturer recall and safety campaigns 11. Check car's ministerance history and nanufacturer recall and safety campaigns 11. Check car's ministerance history and nanufacturer recall and safety campaigns 11. Check car's ministerance history and nanufacturer recall and safety campaigns 11. Check car's minister system - functioning & condition 12. Che date of the pit adiastment system - functioning & condition 13. Che 14. Lights nor as iddes - functioning & condition 14. Lights nor as iddes - functioning & condition 15. Rear reflectors - condition 16. Numberplate light gaystem - functioning & condition 17. Rear reflectors - condition 18. Windocreen integrity - free from any damage that would exclude the 48. Rear view camera / proximity sensors - functioning 18. Windocreen windows where rubbers and handles - condition 19. Windocreen windows where rubbers and handles - condition 19. Vindocreen windows where rubbers and handles - condition 19. Vindocreen windows where rubbers and handles - condition 19. Life to the pit of	sure engine cooling system is free of visual contamination
10. Record the date/mileage of the next service due 1. Check car's maintenance history and manufacture recall and safety canagains 2. From tights (city, regular and full headlight, fog. indicator) - functioning (appear) 2. From tights (city, regular and full headlight, fog. indicator) - functioning (appear) 3. From tights height adjustment system - functioning & condition 3. From tight height adjustment system - functioning & condition 4. Rear-view mirror - operation and integrity of attachment 1.3. From tight height adjustment system - functioning & condition 4. Lights on car sities - functioning & condition 4. Lights on car sities - functioning & condition 4. Lights on car sities - functioning & condition 4. Lights on car sities - functioning & condition 4. Numberplate lighting system - functioning & condition 4. Numberplate lighting system - functioning & condition 4. Rear view camera / proximity sensors - functioning 4. Rear view camera / proximity sensors - functioning 4. Rear view camera / proximity sensors - functioning 4. Rear view camera / proximity sensors - functioning 4. Rear view camera / proximity sensors - functioning 4. Rear view camera / proximity sensors - functioning 4. Proximity sensors - functioning 4. Rear view camera / proximity sensors - functioning 4. Proximity sens	neck quality of brake fluid using the testing pen
11. Check car's maintenance history and manufacturer recall and safety carbonisms (accordition) and condition and integrity of attachment (12. Front lights (city, regular and full headlight, fiog. indicator) - functioning (accordition) (3. Survisors - operation and integrity of attachment) (11. Che condition) (3. Front lights height adjustment system - functioning & condition) (4. Rearview mirror - operation and integrity of attachment) (11. Che 13. Front light height adjustment system - functioning & condition) (4. Rearview mirror - operation and integrity of attachment) (11. Che 14. Lights on car sites - functioning & condition) (4. Rearview mirror - operation and integrity of attachment) (11. Che 15. Rear lights fixer), possible of possible of the condition) (4. Rearview mirror - operation) (4. Rearview mirror	neck the level of brake fluid
Scondition 12. Circ. 12. Front light height adjustment system -functioning & condition 43. Survisors - operation and integrity of attachment 114. Lights nor arisdes - functioning & condition 45. Rear lights (brake fig.) findicator) - functioning & condition 46. Rearvisew mirror - operation and integrity of attachment 115. Che 115. Roea lights (brake fig.) findicator) - functioning & condition 46. Rearvisew mirror - operation and integrity of attachment 116. Che 117. Rear reflectors - condition 418. Windscreen integrity - free from any damage that would exclude the evhicle from MOT test 46. Rear visew camera / proximity sensors - functioning 47. Navigation and radio system - operation 48. Rear visew camera / proximity sensors - functioning 49. Parking assistance systems - functioning 419. Windscreen windows wiper rubbers and handles - condition 40. Parking assistance systems - functioning 40. Parking assistance systems - functioning 410. Windscreen windows wiper rubbers and handles - condition 411. Heating system - functioning 412. Che 422. Front syrill - condition 433. Hood opening & folding mechanism 434. Hood sound insulation for condition 445. Seat heating system - functioning (front & rear) 426. The system of the system functioning (front & rear) 427. Seat beating system - functioning (front & rear) 428. Rear window integrity 486. Rear window integrity 487. Seat beating system functioning and locking mechanism 488. Rear window integrity 489. Pear window super rubber and handle 480. Esterior selectronic mirror controls, folding and adaptuate winter washer fluid) 480. Esterior selectronic mirror controls, folding and adaptuate winter washer fluid) 480. Esterior selectronic mirror controls, folding and adaptuate winter washer fluid) 480. Esterior selectronic mirror controls, folding and adaptuate winter washer fluid) 481. Esterior selectronic mirror controls, folding and adaptuate winter washer fluid windows fluid mirror controls, folding and adaptuate winter washer fluid w	neck powersteering fluid color (if dark, replace)
14. Lights on car sides - functioning & condition 15. Rear lights (Brake, Fog. indicator) - functioning & condition 15. Rear lights (Brake, Fog. indicator) - functioning & condition 15. Number plate (Brithing system - functioning & condition 16. Number plate (Brithing system - functioning & condition 17. Rear reflectors - condition 17. Rear reflectors - condition 18. Windscreen integrity - free from any damage that would exclude the dehibitant integrity - free from any damage that would exclude the dehibitant integrity - free from any damage that would exclude the dehibitant integrity - free from any damage that would exclude the dehibitant integrity - free from any damage that would exclude the dehibitant integrity - free from any damage that would exclude the dehibitant integrity - free from any damage that would exclude the dehibitant integrity - free from any damage that would exclude the dehibitant integrity - free from any damage that would exclude the dehibitant integrity - free from any damage that would exclude the dehibitant integrity - free from any damage that would exclude the dehibitant integrity - free from any damage that would exclude the dehibitant integrity - free from any damage that would exclude the dehibitant integrity - free from any damage that would exclude the dehibitant integrity - free from any damage - free from any damage - free free from any damage - free free free free free free free f	neck powersteering fluid level
15. Rear lights (brake, fog, indicator) - functioning & condition 66. Roof items - electronic opening and condition 115. Che 116. Numberplate lighting system - functioning & condition 67. Navigation and radio system - operation 117. Che 118. Windscreen integrity - free from any damage that would exclude the vehicle from MOT test 118. Windscreen windows wiper rubbers and handles - condition 119. Windscreen windows wiper rubbers and handles - condition 67. Parking assistance systems - functioning 119. Windscreen windows wiper rubbers and handles - condition 70. Front bumper - condition and alignment 70. 12-voit and USB connectors - functioning 110. Che 21. Front grill - condition 71. Heating system - functioning 112. Che 22. Front grill - condition 73. Window heating mechanism - functioning 112. Che 23. Hood opening & holding mechanism 73. Window heating mechanism - functioning (front & passenger) 123. Che 24. Hood opening in budieng mechanism 75. Seat belts - functioning (driver & passenger) 124. Che 25. Fire wall for condition 75. Seat belts - functioning and locking mechanism 125. Che 26. Window washer fluid level (and adequate winter washer fluid) 76. Seat adultsment mechanisms - functioning (driver & passenger) 126. Che 27. Rice and the stability of the stab	neck oil level
16. Numberplate lighting system-functioning & condition 64. Roof items - electronic opening and condition 117. Che design of the present of t	neck if tyres are properly fitted (should be fitted in driving direction
17. Rear reflectors - condition 67. Navigation and radio system - operation different in the derivitation in the grity - free from any damage that would exclude the vehicle from MOT test 59. Windscreen integrity - free from any damage that would exclude the vehicle from MOT test 59. Windscreen windows wiper rubbers and handles - condition 69. Parking assistance systems - functioning 119. Che 20. Front blumper - condition and alignment 70. 12-volt and USB connectors - functioning 120. Che 21. Front grill - condition and alignment 71. Heating system - functioning 121. Che 22. Hood - visual damage 72. Aircon system - functioning 121. Che 23. Hood opening & holding mechanism 73. Window heating mechanism functioning (front & rear) 122. Che 24. Hood sound invaluation for condition 74. Seat heating system - functioning (front & rear) 123. Che 25. Fire wall for condition 75. Seatbelts - functioning and locking mechanism 125. Che 25. Fire wall for condition 75. Seatbelts - functioning and locking mechanism 125. Che 25. Fire wall for condition 75. Seathelts - functioning and locking mechanism 125. Che 26. Window washer fluid level (and adequate winter washer fluid) 76. Seat adjustment mechanisms - functioning (driver & passenger) 126. Che 27. All seats - condition 127. Che 28. Rear window integrity 76 front subframe 77. All seats - condition 128. Che misshapin 129. Che 28. Rear window wintegrity 77. All seats - condition 129. Che misshapin 129. Che 28. Rear windows wiper rubber and handle 129. Che misshapin 129. Che 129. Che 29. Rear windows wiper rubber and handle 129. Che 129.	neck tyre profile
17. Rear reflectors - condition 67. Navigation and radio system - operation different in the derivitation in the grity - free from any damage that would exclude the vehicle from MOT test 59. Windscreen integrity - free from any damage that would exclude the vehicle from MOT test 59. Windscreen windows wiper rubbers and handles - condition 69. Parking assistance systems - functioning 119. Che 20. Front blumper - condition and alignment 70. 12-volt and USB connectors - functioning 120. Che 21. Front grill - condition and alignment 71. Heating system - functioning 121. Che 22. Hood - visual damage 72. Aircon system - functioning 121. Che 23. Hood opening & holding mechanism 73. Window heating mechanism functioning (front & rear) 122. Che 24. Hood sound invaluation for condition 74. Seat heating system - functioning (front & rear) 123. Che 25. Fire wall for condition 75. Seatbelts - functioning and locking mechanism 125. Che 25. Fire wall for condition 75. Seatbelts - functioning and locking mechanism 125. Che 25. Fire wall for condition 75. Seathelts - functioning and locking mechanism 125. Che 26. Window washer fluid level (and adequate winter washer fluid) 76. Seat adjustment mechanisms - functioning (driver & passenger) 126. Che 27. All seats - condition 127. Che 28. Rear window integrity 76 front subframe 77. All seats - condition 128. Che misshapin 129. Che 28. Rear window wintegrity 77. All seats - condition 129. Che misshapin 129. Che 28. Rear windows wiper rubber and handle 129. Che misshapin 129. Che 129. Che 29. Rear windows wiper rubber and handle 129. Che 129.	neck tyre pressure
vehicle from MOT test 96. Rear view camera by proximity sensors - functioning 119. Windscreen windows wiper rubbers and handles - condition 70. Evont bumper - condition and alignment 70. 124 volt and USB connectors - functioning 120. Chron bumper - condition 71. Heating system - functioning 122. Che 22. Hood - visual damage 72. Air con system - functioning 122. Che 23. Hood opening & holding mechanism 73. Window heating mechanism - functioning (front & rear) 123. Che 24. Hood sound insulation for condition 74. Seat heating system - functioning (front & rear) 125. Che 25. Frie wall fror condition 75. Seat bestire - functioning ind looking mechanism 125. Che 26. Window washer fluid level (and adequate winter washer fluid) 76. Seat adjustment mechanisms - functioning (driver & passenger) 126. Che 27. Integrity of front subframe 77. All seats - condition 28. Rear window integrity 78. Door handles - operation and condition 127. Che 128. Rear windows wiper rubber and handle 79. Electronic opening of all windows - functioning 129. Rear windows wiper rubber and handle 79. Electronic opening of all windows - functioning 129. Rear windows wiper rubber and handle 79. Electronic opening of all windows - functioning 129. The windows wiper rubber and handle 79. Electronic opening of all windows - functioning 120. Integrity of front subframe 121. Front functioning & condition 122. Che 123. Trunk - visual damage 124. Che 125. Trunk - visual damage 126. Che 127. Integrity of rear bottom plate 128. Interior lighting - basic functioning damage 129. Trunk - visual damage 129. Rear windows wiper rubber and handle 129. Trunk - visual damage 120. Exterior softition 120. Exterior softition 121. Front trims for condition 122. Che 123. Trunk - visual damage 124. Che 125. Che de Suby panel geometry 126. Celar shift boot/skirt and Gear shift knob - condition 127. Che 128. Rear trims for condition 129. Check boby panel geometry 129. Pare a bottom plate 129. Check boby panel geomet	neck the additional set of tyres - check for any signs of cracks due to ation (if there is an additional set of tyres)
19. Windszeren windows wiper rubbers and handles - condition 20. Front bumper - condition and alignment 21. Front grill - condition 21. Heating system - functioning 22. Hood - visual damage 23. Hood opening & holding mechanism 24. Hood sound insulation for condition 25. Fire wall for condition 27. Seat heating system - functioning (front & rear) 26. Fire wall for condition 27. Seat heating system - functioning (front & rear) 27. Fire wall for condition 28. Rear window washer fluid level (and adequate winter washer fluid) 29. Fire wall for condition 27. Integrity of front subframe 27. All seats - condition 28. Rear window integrity 29. Rear window wiper rubber and handle 29. Rear window wiper rubber and handle 30. Rear bumper - condition and alignment 30. Rear bumper - condition and alignment 30. Rear bumper - condition and alignment 31. Tow hitch (attachment, removal mechanism, external light connector) thickness of connector) - functioning & condition 31. Trunk - opening and holding mechanism of trunk - functioning 32. Trunk - opening and holding mechanism of trunk - functioning 33. Trunk - opening and holding mechanism of trunk - functioning 34. Automatic closure mechanism of trunk - functioning 35. Integrity of rear bottom plate 36. Ceiling trims for condition 37. Cear shift boot/skirt and Gar shift knob - condition 38. The state of the wheels 39. Check body panel geometry 49. Pace shelf- operation and condition 40. Craptes in luggage area - condition 40. Craptes in l	neck additional set of tires - Check tire profile (if there is additional res)
20. Front bumper - condition and alignment 70. 12-volt and USB connectors - functioning 122. Che 21. Front grill - condition 71. Heating system - functioning 121. Che 22. Hood - visual damage 72. Aircon system - functioning (front & rear) 122. Che 22. Hood - visual damage 73. Window heating mechanism - functioning (front & rear) 123. Che 24. Hood sound insulation for condition 74. Seat heating system - functioning (driver & passenger) 124. Che 25. Fire wall for condition 75. Seatbelts - functioning and locking mechanism 125. Che 26. Window washer fluid level (and adequate winter washer fluid) 76. Seat adjustment mechanisms - functioning (driver & passenger) 126. Che 27. Integrity of front subframe 77. All seats - condition 127. Che 28. Rear window integrity 78. Door handles - operation and condition 128. Che misshapin 129. Che 28. Rear windows wiper rubber and handle 79. Electronic opening of all windows - functioning (driver & passenger) 129. Che 29. Rear windows wiper rubber and handle 80. Exterior side mirrors - electronic mirror controls, folding and 129. Che 29. Rear windows wiper rubber and laignment 200. Rear bumper - condition and alignment 200. Rear bumper - condition 200. Rear b	neck the wheels for proper attachment (all bolts present and with
21. Front grill - condition 71. Heating system - functioning 22. Hood ovisual damage 72. Aircon system - functioning 122. Che 23. Hood opening & holding mechanism 73. Window heating mechanism- functioning (front & rear) 123. Che 24. Hood sound insulation for condition 74. Seat theating system - functioning (arriver & passenger) 124. Che 25. Fire wall for condition 75. Seatbelts - functioning and locking mechanism 125. Che 26. Window washer fluid level (and adequate winter washer fluid) 76. Seat adjustment mechanisms - functioning (driver & passenger) 126. Che 27. Integrity of front subframe 77. All seats - condition 28. Rear window integrity 78. Door handles - operation and condition 128. Che misshapin 29. Rear windows wiper rubber and handle 29. Rear windows wiper rubber and handle 29. Electronic opening of all windows - functioning 30. Rear bumper - condition and alignment 31. Tow hitch (attachment, removal mechanism, external light connector) 40. Exterior side mirrors - electronic mirror controls, folding and adjustment mechanism 41. Interior lighting - basic functioning, damage 42. Armrest - operation and condition 43. Trunk - visual damage 43. Front trims for condition 43. Trunk - visual damage 44. Automatic closure mechanism of trunk - functioning 45. Chein functioning 46. Ceiling trims for condition 47. Exterior mirrors - integrity of mirror itself and attachment to the car 47. Exterior mirrors - integrity of mirror itself and attachment to the car 48. Parking brake for condition 49. Cheach body panel geometry 40. Car all along the left side - visual damage / scratches 40. Car all along the left side - visual damage / scratches 41. Car all along the left side - visual damage / scratches 42. All 4 doors - proper opening and closing, handles working properly, etc. 44. Battery capacity 44. Battery capacity 45. Check key components for integrity and proper attachment: air intake 46. Chel	neck the integrity and proper attachment of drivetrain system
22. Hood -visual damage 72. Aircon system - functioning 122. Che 23. Hood opening & holding mechanism 73. Window heating mechanism - functioning (front & rear) 123. Che 24. Hood sound insulation for condition 74. Seat heating system - functioning (driver & passenger) 124. Che 25. Frie wall for condition 75. Seatbelts - functioning and locking mechanism 125. Che 26. Window washer fluid level (and adequate winter washer fluid) 76. Seat adjustment mechanisms - functioning (driver & passenger) 126. Che 27. Integrity of front subframe 77. All seats - condition 127. Che 28. Rear window integrity 78. Door handles - operation and condition 128. Che 28. Rear window integrity 79. Electronic opening of all windows - functioning (driver & passenger) 129. Che leakages) 30. Rear bumper - condition and alignment 29. Electronic opening of all windows - functioning 129. Che leakages) 30. Rear bumper - condition and alignment 29. Electronic pening of all windows - functioning 29. The functioning 30. Exercise side mirrors - electronic mirror controls, folding and adjustment mechanism 131. Tow hitch (attachment, removal mechanism, external light connector) - functioning & condition 132. Che 33. Trunk - visual damage 20. Exterior side mirrors - operation and condition 20. Exterior side mirrors - operation and condition 20. Exterior side mirror condition 20. Exterior side mirror side mirror condition 20. Exterior mirror side mirror condition 20. Exterior mirror side mirror condition 20. Exterior mirror side mirror side mirror condition 20. Exterior mirror side mirror side mirror side mirror condition 20. Exterior mirror side m	neck the drivetrain attachment to engine for potential leaks
23. Hood opening & holding mechanism 73. Window heating mechanism - functioning (fromt & rear) 24. Hood sound insulation for condition 74. Seat heating system - functioning (driver & passenger) 124. Che 25. Fire wall for condition 75. Seatbelts - functioning and locking mechanism 125. Che 26. Window washer fluid level (and adequate winter washer fluid) 76. Seat adjustment mechanisms - functioning (driver & passenger) 126. Che 27. Integrity of front subframe 77. All seats - condition 127. Che 28. Rear window integrity 78. Door handles - operation and condition 128. Che misshapii 29. Rear windows wiper rubber and handle 29. Rear windows wiper rubber and handle 29. Electronic opening of all windows - functioning 30. Rear bumper - condition and alignment 30. Eventor side mirrors - electronic mirror controls, folding and adjustment mechanism 131. For hitch (attachment, removal mechanism, external light connector, thickness of connector) - functioning & condition 31. Interior lighting - basic functioning, damage 32. Trunk - opening and holding mechanism 33. Trunk - opening and holding mechanism 34. Automatic closure mechanism of trunk - functioning 34. Automatic closure mechanism of trunk - functioning 35. Integrity of rear bottom plate 36. Fix new numberplate 37. Exterior mirrors - integrity of mirror itself and attachment to the car 38. The state of the wheels 39. Check body panel geometry 40. Car all along the left side - visual damage / scratches 41. Car pets in luggage area - condition 42. All 4 doors - proper opening and closing, handles working properly, etc. 42. All 4 doors - proper opening and closing, handles working properly, etc. 44. Battery capacity 45. Statisfactory starting, general performance and the state of the vehicle 46. Check key components for integrity and proper attachment: air intake 46. Check key components for integrity and proper attachment: air intake 46. Check key components for integrity and proper attachment: air intake	neck the integrity and the proper attachment of the wheelhouse
24. Hood sound insulation for condition 74. Seat heating system - functioning (driver & passenger) 124. Che 25. Fire wall for condition 75. Seathelsts - functioning and locking mechanism 125. Che 26. Window washer fluid level (and adequate winter washer fluid) 76. Seat adjustment mechanisms - functioning (driver & passenger) 126. Che 27. All seats - condition 127. Che 28. Rear window integrity 78. Door handles - operation and condition 128. Che misshapin 29. Rear windows wiper rubber and handle 79. Electronic opening of all windows - functioning 29. Rear windows wiper rubber and handle 30. Exterior side mirrors - electronic mirror controls, folding and adjustment mechanism 30. Rear bumper - condition and alignment 31. Tow hitch (attachment, removal mechanism, external light connector) thickness of connector) - functioning & condition 31. IF F 32. Trunk - opening and holding mechanism 33. Trunk - opening and holding mechanism 34. Automatic closure mechanism of trunk - functioning 34. Automatic closure mechanism of trunk - functioning 35. Integrity of rear bottom plate 36. Exit rims for condition 36. Fix new numberplate 37. Exterior mirrors - integrity of mirror itself and attachment to the car 38. The state of the wheels 39. Check body panel geometry 30. Check shody panel geometry 30. Car all along the left side - visual damage / scratches 30. Poparcel shelf - operation and condition 31. Che 32. Check body panel geometry 33. Trunk - opening and closing, handles working properly, etc. 40. Car all along the right side - visual damage / scratches 40. Parcel shelf - operation and condition 41. Che 42. All 4 doors - proper opening and closing, handles working properly, etc. 43. Battery connectors - integrity and oxidation 44. Che 45. Wirring integrity near battery 46. Check key components for integrity and proper attachment: air intake 46.	neck the wheelhouse for potential leaks
25. Fire wall for condition 75. Seatbelts - functioning and locking mechanism 125. Che 26. Window washer fluid level (and adequate winter washer fluid) 76. Seat adjustment mechanisms - functioning (driver & passenger) 126. Che 27. Integrity of front subframe 77. All seats - condition 77. All seats - condition 78. Door handles - operation and condition 127. Che misshapii 29. Rear windows wiper rubber and handle 79. Electronic opening of all windows - functioning 129. Che leakages) 30. Rear bumper - condition and alignment 80. Exterior side mirrors - electronic mirror controls, folding and adjustment mechanism 130. IF F turning tl 31. Tow hitch (lattachment, removal mechanism, external light connector) 41. Townitch (lattachment, removal mechanism, external light connector) 42. Trunk - visual damage 82. Armrest - operation and condition 83. Trunk - opening and holding mechanism 83. Front trims for condition 84. Rear trims for condition 84. Rear trims for condition 85. Lintegrity of rear bottom plate 86. Ceiling trims for condition 87. Cear shift boot/skirt and Gear shift knob - condition 88. Parking brake for condition 89. Check body panel geometry 89. Floor mats for condition 130. Che 40. Car all along the left side - visual damage / scratches 90. Parcel shelf - operation and condition 140. Che 41. Car all along the right side - visual damage / scratches 91. Carpets in luggage area - condition 140. Che 42. All 4 doors - proper opening and closing, handles working properly. etc 92. Luggage compartment lights - functioning 142. Che 44. Battery capacity 94. OBD reading 94. Obber Check key components for integrity and proper attachment: air intake 94. Check body proper attachment: air intake 94. Check key components for integrity and proper attachment: air intake 95. Satisfactory starting, general performance and the state of the vehicle 96. Check key components for integrity and proper attachment: air intake 96. Check key components for integrity and proper attachment: air intake 96. Check key components for integri	neck for sings of slack while turning wheels to extreme position
26. Window washer fluid level (and adequate winter washer fluid) 76. Seat adjustment mechanisms - functioning (driver & passenger) 126. Che 27. Integrity of front subframe 77. All seats - condition 128. Che 28. Rear window integrity 78. Door handles - operation and condition 129. Che 28. Rear windows wiper rubber and handle 79. Electronic opening of all windows - functioning 129. Che 129. Rear windows wiper rubber and handle 29. Rear windows wiper rubber and handle 80. Exterior side mirrors - electronic mirror controls, folding and adjustment mechanism 130. IF F 131. Tow hitch (attachment, removal mechanism, external light connector, thickness of connector) - functioning & condition 131. IF F 132. Trunk - visual damage 133. Trunk - opening and holding mechanism 83. Front trims for condition 134. Che 135. Integrity of rear bottom plate 84. Rear trims for condition 136. Che 137. Exterior mirrors - integrity of mirror itself and attachment to the car 138. The state of the wheels 139. Check body panel geometry 130. Check body panel geometry 130. Check body panel geometry 131. Car gla lalong the left side - visual damage / scratches 131. Car gla lalong the right side - visual damage / scratches 131. Car gla lalong the right side - visual damage / scratches 131. Car gla lalong the right side - visual damage / scratches 132. Check body panel geometry 133. Check body panel geometry 134. Check gla gage compartment lights - functioning 135. Check body panel geometry 136. Check key components for integrity and proper attachment: air intake 137. Check & Battery connectors - integrity and oxidation 138. Check & Battery connectors - integrity and oxidation 140. Check & Battery components for integrity and proper attachment: air intake 144. Check & Battery components for integrity and proper attachment: air intake 146. Check & Battery components for integrity and proper att	neck the brake disks for integrity and potential oxidation
27. Integrity of front subframe 77. All seats - condition 127. Che 28. Rear window integrity 78. Door handles - operation and condition 128. Che 29. Rear windows wiper rubber and handle 79. Electronic opening of all windows - functioning 129. Che 30. Rear bumper - condition and alignment 80. Exterior side mirrors - electronic mirror controls, folding and adjustment mechanism 130. IF F 31. Tow hitch (attachment, removal mechanism, external light connector) - functioning & condition 81. Interior lighting - basic functioning, damage 131. IF F 32. Trunk - visual damage 82. Armrest - operation and condition 132. Che 33. Trunk - opening and holding mechanism 83. Front trims for condition 133. Che 34. Automatic closure mechanism of trunk - functioning 84. Rear trims for condition 134. Che 35. Integrity of rear bottom plate 85. Door trims for condition 135. Che 36. Fix new numberplate 86. Ceiling trims for condition 136. Che 37. Exterior mirrors - integrity of mirror itself and attachment to the car 87. Gear shift boot/skirt and Gear shift knob - condition 137. Che 38. The state of the wheels 89. Floor mats for condition 138. Che 39. Check body panel geometry 89. Floor mats for condition 139. Che	neck the brake pads for integrity and proper attachment
28. Rear window integrity 78. Door handles - operation and condition 128. Che misshapin 29. Rear windows wiper rubber and handle 79. Electronic opening of all windows - functioning leakages) 30. Rear bumper - condition and alignment 31. Tow hitch (attachment, removal mechanism, external light connector, thickness of connector) - functioning & condition 31. Tow hitch (attachment, removal mechanism, external light connector). 41. Interior lighting - basic functioning, damage 32. Armrest - operation and condition 33. Trunk - visual damage 34. Armrest - operation and condition 35. Trunk - opening and holding mechanism 36. Front trims for condition 37. Automatic closure mechanism of trunk - functioning 38. Front trims for condition 39. Integrity of rear bottom plate 39. Door trims for condition 30. Fix new number plate 30. Ealing trims for condition 30. Fix new number plate 30. Ealing trims for condition 30. Fix new number plate 30. Ealing trims for condition 30. Che sterior mirrors - integrity of mirror itself and attachment to the car 37. Exterior mirrors - integrity of mirror itself and attachment to the car 39. Check body panel geometry 40. Car all along the left side - visual damage / scratches 40. Parcel shelf - operation and condition 40. Che 41. Car all along the left side - visual damage / scratches 42. All 4 doors - proper opening and closing, handles working properly, etc. 43. Battery capacity 44. Battery capacity 45. Check ledy components for integrity and proper attachment: air intake 46. Check key components for integrity and proper attachment: air intake 46. Check key components for integrity and proper attachment: air intake 46. Check key components for integrity and proper attachment: air intake 46. Check key components for integrity and proper attachment: air intake 46. Check key components for integrity and proper attachment: air intake	neck the brake pads for thickness
29. Rear windows wiper rubber and handle 79. Electronic opening of all windows - functioning leakages) 30. Rear bumper - condition and alignment 31. Tow hitch (attachment, removal mechanism, external light connector, thickness of connector) - functioning & condition 31. In the rior lighting - basic functioning, damage 32. Armrest - operation and condition 33. Trunk - visual damage 34. Automatic closure mechanism of trunk - functioning 35. Front trims for condition 36. Exterior side mirrors - lectronic mirror controls, folding and adjustment mechanism, external light connector, thickness of connector) - functioning & condition 32. Trunk - visual damage 33. Front visual damage 34. Automatic closure mechanism of trunk - functioning 35. Front trims for condition 36. Fix new number plate 36. Door trims for condition 37. Exterior mirrors - integrity of mirror itself and attachment to the car 38. Parking brake for condition 39. Ches table of the wheels 39. Parking brake for condition 39. Ches table of the wheels 39. Floor mats for condition 39. Floor and sort of the wheels 39. Floor mats for condition 39. Che 40. Car all along the left side - visual damage / scratches 41. Car all along the right side - visual damage / scratches 42. All 4 doors - proper opening and closing, handles working properly, etc. 43. Battery capacity 44. Battery capacity 45. Stiest drive (performed if there are any indications that test drive is needed) 45. Wiring integrity near battery 46. Check key components for integrity and proper attachment: air intake 46. Check key components for integrity and proper attachment: air intake 46. Check key components for integrity and proper attachment: air intake 46. Check key components for integrity and proper attachment: air intake	neck the integrity of brake hoses (signs of cracks from dehydration, ping and leakages)
30. Rear bumper - condition and alignment 30. Rear bumper - condition and alignment 31. Tow hitch (attachment, removal mechanism, external light connector). 31. Tow hitch (attachment, removal mechanism, external light connector). 32. Trunk - visual damage 33. Trunk - opening and holding mechanism 34. Automatic closure mechanism of trunk - functioning 35. Integrity of rear bottom plate 36. Fix new numberplate 37. Exterior mirrors - integrity of mirror itself and attachment to the car 38. The state of the wheels 39. Check body panel geometry 40. Car all along the left side - visual damage / scratches 40. Car all along the right side - visual damage / scratches 40. Car all along the right side - visual damage / scratches 41. Car be stated at a scratch of the whose of the car 42. All 4 doors - proper opening and closing, handles working properly, etc. 44. Battery connectors - integrity and oxidation 45. Check key components for integrity and proper attachment: air intake 46. Check key components for integrity and proper attachment: air intake 46. Check key components for integrity and proper attachment: air intake 46. Check key components for integrity and proper attachment: air intake 46. Check key components for integrity and proper attachment: air intake 46. Check key components for integrity and proper attachment: air intake 46. Check key components for integrity and proper attachment: air intake	neck the integrity of brake pipes (oxydation, misshaping and
thickness of connector) - functioning & condition 32. Trunk - visual damage 32. Armrest - operation and condition 33. Trunk - opening and holding mechanism 33. Front trims for condition 34. Automatic closure mechanism of trunk - functioning 35. Integrity of rear bottom plate 36. Door trims for condition 37. Exterior mirrors - integrity of mirror itself and attachment to the car 38. Parking brake for condition 39. Check body panel geometry 40. Car all along the left side - visual damage / scratches 40. Car all along the right side - visual damage / scratches 40. Car all along the right side - visual damage / scratches 40. Car all along the right side - visual damage / scratches 41. Che 42. All 4 doors - proper opening and closing, handles working properly, etc. 43. Battery capacity 44. Battery capacity 45. Check key components for integrity and proper attachment: air intake 46. Check Rattery properly fixed in the car 47. Check Rattery properly fixed in the car 48. Check Rattery properly fixed in the car 49. Check Rey components for integrity and proper attachment: air intake 40. Check Rattery properly fixed in the car 41. Che 42. Check Rattery properly fixed in the car 43. Check Rey components for integrity and proper attachment: air intake 44. Check Rattery properly fixed in the car	FITTED: check the brake drums for audible signs of any issues whil the wheels
32. Trunk - visual damage 32. Armrest - operation and condition 33. Trunk - opening and holding mechanism 33. Trunk - opening and holding mechanism 34. Automatic closure mechanism of trunk - functioning 35. Integrity of rear bottom plate 36. Door trims for condition 37. Exterior mirrors - integrity of mirror itself and attachment to the car 38. The state of the wheels 39. Check body panel geometry 40. Car all along the left side - visual damage / scratches 40. Car all along the right side - visual damage / scratches 40. Car all along the right side - visual damage / scratches 41. Car all along the right side - visual damage / scratches 42. All 4 doors - proper opening and closing, handles working properly, etc. 43. Battery capacity 44. Battery connectors - integrity and oxidation 45. Wiring integrity near battery 46. Check key components for integrity and proper attachment: air intake 46. Check key components for integrity and proper attachment: air intake 47. Check Battery properly fixed in the car 48. Battery properly fixed in the car 49. Check key components for integrity and proper attachment: air intake 49. Check key components for integrity and proper attachment: air intake 49. Check Restrey properly fixed in the car	FITTED: check the hand brake cables for integrity
33. Trunk - opening and holding mechanism 83. Front trims for condition 34. Automatic closure mechanism of trunk - functioning 84. Rear trims for condition 35. Integrity of rear bottom plate 85. Door trims for condition 36. Fix new number plate 86. Ceiling trims for condition 37. Exterior mirrors - integrity of mirror itself and attachment to the car 38. The state of the wheels 88. Parking brake for condition 39. Check body panel geometry 89. Floor mats for condition 39. Check body panel geometry 89. Floor mats for condition 39. Check ladded the fit side - visual damage / scratches 90. Parcel shelf - operation and condition 40. Car all along the left side - visual damage / scratches 91. Carpets in luggage area - condition 41. Che 42. All 4 doors - proper opening and closing, handles working properly, etc. 92. Luggage compartment lights - functioning 43. Battery capacity 44. Battery connectors - integrity and oxidation 94. OBD reading 44. Che 45. Wiring integrity near battery 95. Satisfactory starting, general performance and the state of the vehicle 46. Check key components for integrity and proper attachment: air intake 46. Check Rattery property fixed in the car	neck for audible signs of any issues while turning the wheel
34. Automatic closure mechanism of trunk - functioning 84. Rear trims for condition 35. Integrity of rear bottom plate 85. Door trims for condition 36. Fix new number plate 86. Ceiling trims for condition 37. Exterior mirrors - integrity of mirror itself and attachment to the car 87. Gear shift boot/skirt and Gear shift knob - condition 37. Che 38. The state of the wheels 88. Parking brake for condition 39. Check body panel geometry 89. Floor mats for condition 39. Check body panel geometry 40. Car all along the left side - visual damage / scratches 90. Parcel shelf - operation and condition 410. Che 41. Car all along the right side - visual damage / scratches 91. Carpets in luggage area - condition 41. Che 42. All 4 doors - proper opening and closing, handles working properly, etc. 43. Battery capacity 44. Battery capacity 45. Wiring integrity near battery 95. Satisfactory starting, general performance and the state of the vehicle 46. Battery properly fixed in the car 96. Check key components for integrity and proper attachment: air intake 146. Che	neck for signs of vibration on rear of the wheel while turning at check during Testdrive if any indication of problems)
35. Integrity of rear bottom plate 85. Door trims for condition 36. Fix new numberplate 86. Ceiling trims for condition 37. Exterior mirrors - integrity of mirror itself and attachment to the car 87. Gear shift boot/skirt and Gear shift knob - condition 37. Che 38. The state of the wheels 38. Parking brake for condition 38. Che 39. Check body panel geometry 89. Floor mats for condition 39. Che 40. Car all along the left side - visual damage / scratches 40. Parcel shelf - operation and condition 41. Che 41. Car all along the right side - visual damage / scratches 42. All 4 doors - proper opening and closing, handles working properly, etc. 43. Battery capacity 44. Battery connectors - integrity and oxidation 45. Wiring integrity near battery 46. Battery properly fixed in the car 46. Check key components for integrity and proper attachment: air intake 46. Check key components for integrity and proper attachment: air intake 46. Check Rattery properly fixed in the car	neck for signs of vibration on rear of the wheel while turning at check during Testdrive if any indication of problems)
37. Exterior mirrors - integrity of mirror itself and attachment to the car 38. The state of the wheels 38. Parking brake for condition 39. Check body panel geometry 49. Floor mats for condition 40. Car all along the left side - visual damage / scratches 40. Car all along the right side - visual damage / scratches 41. Car all along the right side - visual damage / scratches 42. All 4 doors - proper opening and closing, handles working properly, etc. 43. Battery capacity 43. Battery capacity 44. Battery connectors - integrity and oxidation 45. Wiring integrity near battery 46. Battery properly fixed in the car 47. Check key components for integrity and proper attachment: air intake 48. Check Rattery properly fixed in the car	neck the drive shaft covers for proper attachment and integrity tearing)
37. Exterior mirrors - integrity of mirror itself and attachment to the car 38. The state of the wheels 38. Parking brake for condition 39. Check body panel geometry 49. Floor mats for condition 40. Car all along the left side - visual damage / scratches 40. Car all along the right side - visual damage / scratches 41. Car all along the right side - visual damage / scratches 42. All 4 doors - proper opening and closing, handles working properly, etc. 43. Battery capacity 43. Battery capacity 44. Battery connectors - integrity and oxidation 45. Wiring integrity near battery 46. Battery properly fixed in the car 47. Check key components for integrity and proper attachment: air intake 48. Check Rattery properly fixed in the car	neck for slack on stub axles
38. The state of the wheels 88. Parking brake for condition 138. Che 39. Check body panel geometry 89. Floor mats for condition 139. Che 40. Car all along the left side - visual damage / scratches 90. Parcel shelf - operation and condition 140. Che 41. Car all along the right side - visual damage / scratches 91. Carpets in luggage area - condition 141. Che 42. All 4 doors - proper opening and closing, handles working properly, etc. 92. Luggage compartment lights - functioning 142. Che on the ca 43. Battery capacity 93. Test drive (performed if there are any indications that test drive is needed) 44. Battery connectors - integrity and oxidation 94. OBD reading 144. Che 45. Wiring integrity near battery 95. Satisfactory starting, general performance and the state of the vehicle 46. Rattery properly fixed in the car.	neck the attachement and integrity of stub axles covers
39. Check body panel geometry 89. Floor mats for condition 139. Che 40. Car all along the left side - visual damage / scratches 90. Parcel shelf - operation and condition 140. Che 41. Car all along the right side - visual damage / scratches 91. Carpets in luggage area - condition 141. Che 42. All 4 doors - proper opening and closing, handles working properly, etc. 92. Luggage compartment lights - functioning 142. Che on the ca 43. Battery capacity 93. Test drive (performed if there are any indications that test drive is needed) 44. Battery connectors - integrity and oxidation 94. OBD reading 144. Che 45. Wiring integrity near battery 95. Satisfactory starting, general performance and the state of the vehicle 46. Battery properly fixed in the car 96. Check key components for integrity and proper attachment: air intake 146. Che	neck for proper attachment and any slack
40. Car all along the left side - visual damage / scratches 41. Car all along the right side - visual damage / scratches 42. All 4 doors - proper opening and closing, handles working properly, etc. 43. Battery capacity 43. Battery capacity 44. Battery connectors - integrity and oxidation 45. Wiring integrity near battery 46. Battery properly fixed in the car 47. Care all along the right side - visual damage / scratches 48. Battery capacity 49. Largeage compartment lights - functioning 49. Luggage compartment lights - functioning 49. Luggage compartment lights - functioning 49. Cheeded 49. Care all along the left side - visual damage / scratches 49. Largeage compartment lights - functioning 49. Largeage compartment lights - functioning 49. Cheeded 49. Care all along the left side - visual damage / scratches 49. Cheededed 49. Care all along the left side - visual damage / scratches 49. Cheededed 49. Care all along the left side - visual damage / scratches 49. Cheedededededededededededededededededede	neck the integrity of the springs (mainly for breaks)
41. Car all along the right side - visual damage / scratches 42. All 4 doors - proper opening and closing, handles working properly, etc. 43. Battery capacity 43. Battery connectors - integrity and oxidation 44. Battery connectors - integrity near battery 45. Wiring integrity near battery 46. Battery properly fixed in the car 47. Carpets in luggage area - condition 48. Luggage compartment lights - functioning 49. Luggage compartment lights - functioning 49. Luggage compartment lights - functioning 49. The condition on the car 49. Check deep compartment lights - functioning 49. Check key components for integrity and proper attachment: air intake 49. Check key components for integrity and proper attachment: air intake 49. Check key components for integrity and proper attachment: air intake	neck the proper attachment of shock absorbers
42. All 4 doors - proper opening and closing, handles working properly, etc. 43. Battery capacity 43. Battery capacity 44. Battery connectors - integrity and oxidation 45. Wiring integrity near battery 46. Battery properly fixed in the car 47. Check key components for integrity and proper attachment: air intake 48. Check key components for integrity and proper attachment: air intake 49. Check key components for integrity and proper attachment: air intake 49. Check key components for integrity and proper attachment: air intake 49. Check key components for integrity and proper attachment: air intake	neck leakage of shock absorbers
43. Battery capacity 93. Test drive (performed if there are any indications that test drive is needed) 143. Che 44. Battery connectors - integrity and oxidation 94. OBD reading 144. Che 45. Wiring integrity near battery 95. Satisfactory starting, general performance and the state of the vehicle 46. Battery properly fixed in the car 96. Check key components for integrity and proper attachment: air intake 146. Che	neck the functioning of the shock absorbers while putting pressure
44. Battery connectors - integrity and oxidation 94. OBD reading 144. Che 45. Wiring integrity near battery 95. Satisfactory starting, general performance and the state of the vehicle 145. Che 46. Battery properly fixed in the car 96. Check key components for integrity and proper attachment: air intake 146. Che	neck the engine mountings
45. Wiring integrity near battery 95. Satisfactory starting, general performance and the state of the vehicle 145. Che 46. Battery properly fixed in the car 96. Check key components for integrity and proper attachment: air intake 146. Che	neck the integrity and proper attachment of the fuel tank
46. Rattery properly fixed in the car. 96. Check key components for integrity and proper attachment: air intake 146. Check	neck for potential fuel tank leaks
440. Batterly properly fixed in the call system, radiator, main hoses, cables and connectors part and s	neck for integrity of visible fuel lines (should not scrub against any d should be properly fixed near fuel pump)
	neck the integrity and proper attachment of exhaust system
48. Locking mechanism on all doors and trunk including fuel hatch -	neck for leakages all along the exhaust system
49. Children's lock - functioning 99. Check serpentine (multi-) belt for integrity (cracks and dehydration 149. IF A	ANY SIGNS OF REMOVAL: check presence of DPF filter or converter
	neck under the car for any signs of cracks due to dehydration